TSX | **TXG**





CORPORATE PRESENTATION

November 2021

SAFE HARBOR STATEMENT



THE PRELIMINARY ECONOMIC ASSESSMENT (THE "PEA" OR "2018 PEA") IS BASED ON THE TECHNICAL REPORT ENTITLED "MORELOS PROPERTY, NI 43-101 TECHNICAL REPORT, ELG MINE COMPLEX LIFE OF MINE PLAN AND MEDIA LUNA PRELIMINARY ECONOMIC ASSESSMENT, GUERRERO STATE, MEXICO" DATED EFFECTIVE MARCH 31, 2018, AND FILED ON SEPTEMBER 4, 2018 (THE "2018 TECHNICAL REPORT"). THE PEA IS A CONCEPTUAL STUDY OF THE POTENTIAL VIABILITY OF MINERAL RESOURCES OF THE MEDIA LUNA PROJECT. THE PEA IS NOT A PREFEASIBILITY STUDY OR FEASIBILITY STUDY, AS THE ECONOMICS AND TECHNICAL VIABILITY OF THE MEDIA LUNA PROJECT HAVE NOT BEEN DEMONSTRATED AT THIS TIME. IT IS ALSO IMPORTANT TO NOTE THAT MUCKAHI IS EXPERIMENTAL IN NATURE AND HAS NOT YET BEEN FULLY TESTED IN AN OPERATING MINE. THE PEA IS PRELIMINARY IN NATURE, INCLUDES INFERRED MINERAL RESOURCES THAT ARE CONSIDERED TOO SPECULATIVE GEOLOGICALLY TO HAVE THE ECONOMIC CONSIDERATIONS APPLIED TO THEM THAT WOULD ENABLE THEM TO BE CATEGORIZED AS MINERAL RESERVES, AND THERE IS NO CERTAINTY THAT THE PRELIMINARY ECONOMIC ASSESSMENT WILL BE REALIZED. MINERAL RESOURCES THAT ARE NOT MINERAL RESERVES DO NOT HAVE DEMONSTRATED ECONOMIC VIABILITY. ADDITIONAL INFORMATION ON THE MINERAL RESOURCES AND MINERAL RESERVES CONTAINED IN THIS PRESENTATION ARE INCLUDED IN THE APPENDIX (SLIDES 35 TO 39).

A feasibility study is based on a number of factors and there can be no assurance that the Media Luna project feasibility study will be successful in demonstrating within a reasonable confidence that the Media Luna project can be constructed and operated in an economically viable manner. While the Company intends to advance the Media Luna project to production in the first quarter of 2024 and continues the Early Works to maintain the schedule to first production, the Company has not taken a production decision in advance of completing the feasibility study.

Total cash costs per ounce of gold sold ("TCC"), all-in sustaining costs per ounce of gold sold ("AISC"), all-in sustaining costs margin, earnings before interest, taxes, depreciation and amortization ("EBITDA") and free cash flow are financial performance measures with no standard meaning under International Financial Reporting Standards ("IFRS"). Please refer to the "Non-IFRS Financial Performance Measures" section in the Company's management's discussion and analysis (the "MD&A") for the year ended September 30, 2021, dated November 2, 2021, available on the Company's SEDAR profile at www.sedar.com for further information with respect to TCC, AISC, all-in sustaining costs margin, EBITDA, and free cash flow and a detailed reconciliation of each of these non-IFRS financial performance measures to the most directly comparable measures under IFRS.

This presentation contains "forward-looking statements" and "forward-looking information" within the meaning of applicable Canadian securities legislation. Forward-looking information includes, but is not limited to, information with respect to the future exploration, development and exploitation plans concerning the Morelos Gold Property (as defined in the MD&A); the adequacy of the Company's financial resources to fund such plans; business plans and other events or conditions that may occur in the future; the results set out in the 2018 Technical Report including the PEA, mineral resource and mineral reserve estimates; the parameters and assumptions underlying the mineral resource and mineral reserve estimated mineral reserves; the Company's expectation that the ELG Mine Complex (as defined in the MD&A) will continue to be profitable with positive economics from mining; and expected recoveries, grades and annual production. In addition, forward-looking statements include but are not limited to: the future underpinned by solid fundamentals; expected long life potential via Media Luna project; strategic pillars, as described in the presentation, and expectation that executing strategic plan will enhance shareholder returns; expected delivery of strong cash flow in 2021; extending and optimizing ELG a key strategic priority as described in the presentation; expectation that the ELG pushback will support a smooth transition between ELG and Media Luna, including approximately 150,000 additional ounces of gold production and extending the life of the open pit mine to mid-2024; production and cost guidance as described in the presentation; tunnelling from both sides of the Balsas river expected to mitigate schedule risk; expected mining and processing rates for the Media Luna project; Media Luna is expected to extend cash flow beyond ELG; future being supported by robust cash flow from ELG; the multi-year production outlook for ELG as described in the presentation; significant exploration potential across the broader Morelos property; to date, magnetic anomalies have been a strong indicator of potential mineralization; regional targets are being prioritized for future drilling and commitments to invest \$2.5 million on regional exploration; expected strip ratio; scheduled first production from Media Luna in early 2024; robust cash flow from ELG supportive of funding Media Luna and value accretive exploration; potential to utilize debt to be considered based on optimal capital structure entering the construction phase; projected cash flow from ELG based on the gold price assumptions set out in the presentation; the estimated cash balances for years 2021 to 2024; implied mine life in years based on mineral reserves and resources and assumed plant throughput; executing on plan is expected to deliver re-rating; Media Luna feasibility study expected in Q1 2022; expectation that delivering on plans will result in re-rating; expected completion of key deliverables; plans to enhance ESG disclosure; and tendency of cash flow to be weakest in the first half of the year given the timing of payments related to government royalties, profit sharing and taxes. Generally, forward-looking information can be identified by the use of forward-looking terminology such as "strategy", "plans," "expects," or "does not expect," "is expected," "potential", "risk", "guidance", "target", "envisioned", "objective", "focus", "budget," "scheduled," "goal," "estimates," "intends," "anticipates," or "does not anticipate," "believes", "target", "target", "envisioned", "scheduled," "goal," "estimates," "intends," "anticipates," or "does not anticipate," "believes", "target", "target", "envisioned", "scheduled," "goal," "estimates," "intends," "anticipates," or "does not anticipate," "believes", "target", "target", "envisioned", "scheduled," "goal," "estimates," "anticipates," or "does not anticipate," "believes", "target", "target", "envisioned", "scheduled," "goal," "estimates," "anticipates," or "does not anticipate," "believes", "target", "target, target", "target", "target, target, words and phrases or statements that certain actions, events or results "may," "could," "would," "would," "would," "would," "to be," "be achieved," or "on track to" occur. Forward-looking information is subject to known and unknown risks, uncertainties and other factors that may cause the actual results. level of activity, performance or achievements of the Company to be materially different from those expressed or implied by such forward-looking information, including risks associated with: ability to conclude a feasibility study demonstrating within a reasonable confidence that the Media Luna project can be constructed and operated in an economically viable manner; skarn deposits; with achieving planned gold production; fluctuation in gold and other metal prices; commodity price risk; currency exchange rate fluctuations; capital and operational cost estimates; the assumptions underlying the production estimates not being realized; cost of labor, supplies, fuel and equipment rising; the assumptions underlying the estimated year-end cash balances not being realized; the assumptions from ELG to potentially fund the development of Media Luna and exploration, without external sources of financing, not being realized; assumptions underlying the projected implied mine life based on mineral reserves and resources and plant throughput rate not being realized; actual results of current exploration, development and exploitation activities not being consistent with expectations; changes in project parameters; delays and costs inherent to consulting and accommodating rights of local communities; hiring and training the required personnel and maintaining personnel and personnel an Information Form ("AIF") the Technical Report and the Company's other public disclosure which are available on www.sedar.com and www.torexgold.com. Certain material assumptions regarding such forward-looking information and forward-looking statements are discussed in this presentation, the MD&A, the AIF, the 2018 Technical Report and elsewhere in the Company's public disclosure. Readers are cautioned that the foregoing, together with the risks and assumptions set out in the MD&A, the AIF, the 2018 Technical Report and elsewhere in the Company's public disclosure, is not exhaustive of all factors and assumptions which may have been used. Although the Company has attempted to identify important factors that cause actual results to differ materially from those contained in forward-looking information and forward-looking statements, there may be other factors that cause results not to be as anticipated, estimated or intended. There can be no assurance that such information or statements will prove to be accurate, as actual results and future events could differ materially from those anticipated in such information. Accordingly, readers should not place undue reliance on forward-looking information. The forward-looking information and forward-looking statements contained herein are presented for the purposes of assisting investors in understanding the Company's expected financial and operating performance and the Company's plans and objectives and may not be appropriate for other purposes. The Company does not undertake to update any forward-looking information, except in accordance with applicable securities law.

The scientific and technical data contained in this presentation have been reviewed and approved by David Stefanuto, P.Eng, EVP, Technical Services and Capital Projects of the Company. Mr. Stefanuto is a Qualified Person under National Instrument 43-101 – Standards of Disclosure for Mineral Properties. Additional technical information is contained in the 2018 Technical Report. The technical information contained in this presentation is based upon the information contained in the 2018 Technical Report, which is available on SEDAR as <u>www.sedar.com</u> and the Company's website at <u>www.torexgold.com</u> and as updated in the Company's continuous disclosure documents also available on www.sedar.com and www.torexgold.com.

Inclusion of estimates published by S&P Capital IQ in this presentation is not an endorsement by the Company of such estimates.

Torex Gold and the Bull/Moon logo are registered trademarks of the Company.

INVESTMENT HIGHLIGHTS Future underpinned by solid fundamentals





valued relative to intermediate peers



Consistent operator with industry-leading safety track record



Financially strong gold producer with robust margins and a healthy balance sheet



Long-life potential via Media Luna project

Mexico City MORELOS PROPERTY



Innovation a key differentiator to drive value and reduce risk



Excellent relationships in Mexico through strong commitment to ESG

STRATEGIC PILLARS

Executing on plan expected to significantly enhance shareholder returns





- Build on culture as key strategic differentiator
- Ensure smooth transition from ELG to Media Luna
- Execute on El Limón Pit expansion
- Extend life of ELG Underground beyond current reserves

BUILD ON ESG EXCELLENCE

- Achieve leading performance and disclosure on key social, environment and governance factors
- Development of net zero carbon plan
- Compliance with World Gold Council RGMPs



- Deliver Media Luna Feasibility Study in Q1/22 on a conventional underground mine design
- Complete 2021 infill drill campaign
- Tunnel advance from both north and south sides of Balsas River
- Advance permitting per plan



- Reduce risk and drive value through technology (i.e. RopeCon, SART, Filtered Tailings)
- Maintain IP and optionality of monorail-based technology



- Robust multi-year drill program underway at ELG Underground
- Infill drill program at Media Luna expanded; step-out drilling likely to resume in 2022
- Regional exploration to test high priority targets has commenced



- Continue to strengthen the balance sheet to fund Media Luna and enable consideration of return of capital
- Diversify asset base through value accretive M&A

ON TRACK TO ACHIEVE GUIDANCE THREE YEARS IN A ROW¹ Tracking towards upper end of guide range on production



In millions of U.S. dollars, unless otherwise noted		2021 Guidance	Revised 2021 Guidance	Q3 2021 YTD Progress
Gold Production	OZ	430,000 to 470,000	No change	358,792
Total Cash Costs	\$/oz	680 to 720	No change	646
All-in Sustaining Costs	\$/oz	920 to 970	No change	883
Capitalized Waste	\$	55 to 60	45 to 50	33.9
Other Sustaining Expenditures	\$	30 to 40	No change	25.3
Sustaining Capital Expenditures	\$	85 to 100	75 to 90	59.2
Non-Sustaining Capital Expenditures	\$	125 to 150	No change	111.5

Production tracking at upper end of guided range

Total cash costs ("TCC")² expected to be toward middle of guided range for the full year

Q4 expected to be highest cost quarter given lower anticipated grades and higher cyanide consumption

All-in sustaining costs ("AISC")² also expected to come in toward middle of guided range for 2021

- Q4 expected to be highest quarter of the year given higher TCC and higher capitalized waste
- Capitalized waste guidance revised from \$55-\$60M to \$45-\$50 million (initial guidance of \$40-\$45M)

> 2022 guidance for ELG expected to be released early next year

Non-sustaining capex guidance for Media Luna to be released with the updated Technical Report (Q1/2022)

¹⁾ Please refer to Safe Harbor Statement on slide 2

²⁾ For more information on operational and financial results, including information on non-IFRS measures (such as realized gold price, total cash costs, all-in sustaining costs, all-in sustaining costs margin, adjusted earnings, EBITDA, adjusted EBITDA, free cash flow, and net cash/debt), please refer to Torex Gold's latest MD&A filed on SEDAR (www.sedar.com) or on the Company's website (www.torexgold.com)

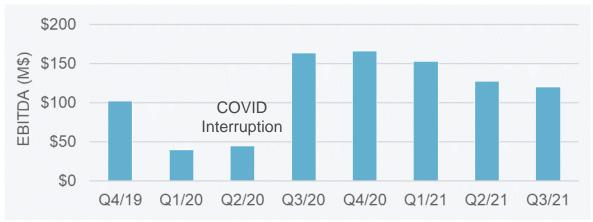
EL LIMÓN GUAJES ("ELG") – A FOUNDATIONAL ASSET Future supported by strong cash flow and robust margins from ELG³



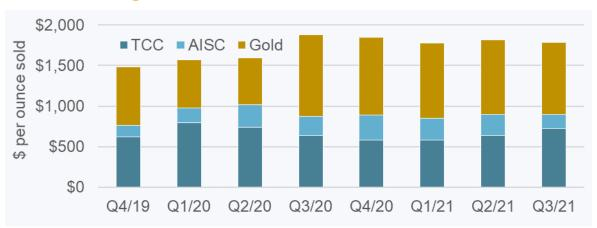
140 Gold Produced (koz) 120 100 COVID 80 Interruption 60 40 20 0 Q4/19 Q1/20 Q2/20 Q3/20 Q4/20 Q1/21 Q2/21 $Q3/2^{2}$

489,000 ozs of gold produced last 12 months (LTM)

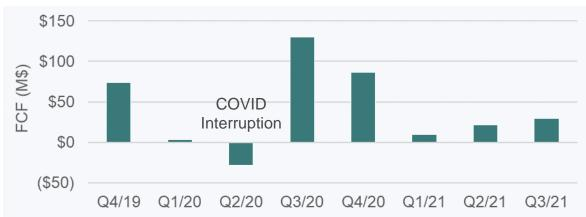
Total EBITDA² of \$565M LTM



AISC² margin of more than 50% LTM



Total free cash flow² of \$130M LTM



1) All amounts in US dollars unless otherwise stated

2) For more information on operational and financial results, including information on non-IFRS measures (such as realized gold price, total cash costs, all-in sustaining costs, all-in sustaining costs margin, adjusted earnings, EBITDA, adjusted EBITDA, free cash flow, and net cash/debt), please refer to Torex Gold's latest MD&A filed on SEDAR (www.sedar.com) or on the Company's website (www.torexgold.com)

1) Lost Time Injury Frequency ("LTIF") based on injuries per 1 million hours worked (employees & contractors) over prior 12-month period

2) Total Reportable Injury Frequency ("TRIF") based on injuries per 1 million hours worked (employees & contractors) over prior 12-month period

ESG EXCELLENCE AS A FOUNDATION

Sustained performance & ongoing improvement on ESG disclosure a key focus

Staying COVID-19 Resistant

- Strict protocols/screening remain in place
- 30% employees/contractors fully vaccinated and 70% partially vaccinated as of September 30th
- Ongoing community support; providing transport to vaccination clinic in Cocula for community members
- Continue to mitigate supply chain risk

Leading Safety Performance^{1,2}



ESG Ratings

- MSCI: 'A' rating from 'BBB'
- Refinitiv: 'B' rating from 'C'
- ISS: Significant ESG rating improvements highest governance rating possible ('1')
- Sustainalytics: ESG Risk Rating Score improved to 35.3 from 47.7

Aligning with Leading ESG Standards

- Work underway to adhere to Responsible Gold Mining Principles (RGMPs) and International Cyanide Management Code; Year 1 requirements for RGMPs now complete
- Climate change strategy under development; entered agreement to build new 8.5 MW solar plant on Morelos property



ESG EXCELLENCE AS A FOUNDATION

Delivering value to shareholders while making a positive difference in society

Productive relationships with employees

- 99% workforce from Mexico; 60% from Guerrero State
- Competitive compensation & benefits plus profit-sharing plan ("PTU")
- 2-year CBA signed and ratified with unionized employees

Solid environmental performance

- Limited air emissions and zero water discharge operation
- Filtered tailings facility materially reduces current and legacy risk relative to conventional tailings

Strong governance & diversity focus

- Women make up 50% of Executive Team and 44% of Board of Directors
- Board refresh completed; 6 of 8 Independent Directors new to the Board in the last two years
- Guidelines enhanced to increase share ownership by Executive Team and Board

Strong relationships with local communities and stakeholders

- Community Development Agreements in place with 11 surrounding communities
- \$4M directly invested in local community development projects in 2020¹
- 1) \$4M is in addition to the Mexican Fondo Minero (Mining Fund) tax & royalty payments to fund community infrastructure in mining communities of which \$16.9 million was paid in Q1 2020 in respect of 2019
- 2) The use by Torex of any MSCI ESG Research LLC or its affiliates ("MSCI") data, and the use of MSCI logos, trademarks, service marks or index names herein, do not constitute a sponsorship, endorsement, recommendation of promotion of Torex by MSCI. MSCI services and data are the property of MSCI or its information providers and are provided 'as is' and without warranty. MSCI names and logos are trademarks or service marks of MSCI. The ISS Quality Scores are current to November 2021 (ISS updates scores monthly).









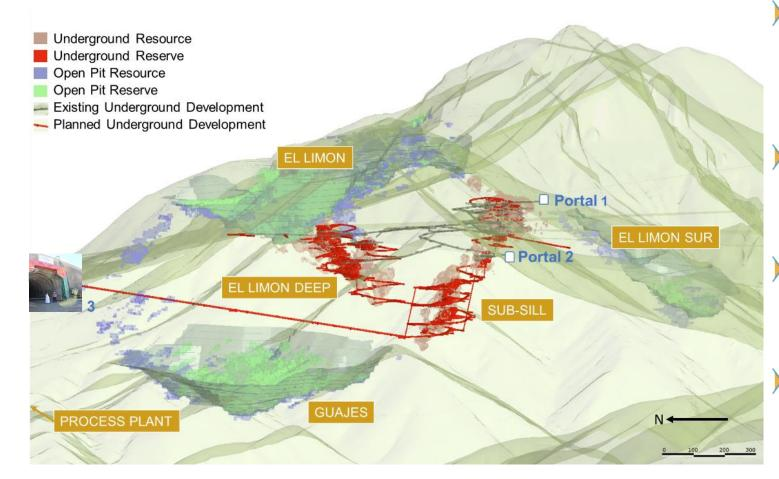
EMPRESA

SOCIALMENTE

RESPONSABLE

EXTENDING AND OPTIMIZING ELG A KEY STRATEGIC PRIORITY Approval of El Limón pushback extends open pit mining





Pushback of El Limón pit approved; extends open pit production to mid-2024 from late-2023 and adds ~150,000 ounces of production

Accelerating near-term underground exploration to continue to extend life beyond current reserves

 Drill testing additional high priority targets including the down-dip extension of Sub-Sill and ELD deposits

Portal 3 expected to reduce underground haul distances by 50%; on track for completion in Q2 2022

ELG UNDERGROUND – A SIGNIFICANT VALUE DRIVER Source of solid reserve growth over the last few years





- Mined gold production² from ELG underground averaged
 93 koz at a grade of ~7.5 g/t between 2019 and 2020
- Mining rate of ~1,340 tpd YTD (Q3 2021)
 - > 84 koz mined YTD (Q3 2021) at a grade of ~7.1 g/t
- Underground gold reserves increased 15% in 2020 (50% after accounting for depletion)
 - Current reserves plus cumulative gold mined through 2020 is more than 3-fold initial underground gold reserves of 183,000 ounces

Robust multi-year exploration program underway

Evaluate potential to deploy long-hole mining in portions of the ELG underground starting in 2023

10

MULTI-YEAR PRODUCTION OUTLOOK FOR ELG On track to deliver a smooth transition between ELG and Media Luna²



ELG Only (excludes Media Luna)		Guidance 2021	2022	Outlook ^{1,2} 2023	2024
Gold Production	koz	430 to 470	430 to 470	400 to 450	300 to 350

- Gold production in 2022 expected to be in line with the guided range for 2021
- Modest decline in production in 2023 anticipated
 - Depletion of Guajes open pit and consistent underground throughput
- Output in 2024 excludes gold equivalent production from Media Luna
 - Media Luna on track for first production in early-2024, with ramp-up to full production thereafter
 - Depletion of El Limón open pit now anticipated in mid-2024 versus late-2023 with approved pit layback
 - Consistent underground contribution through at least year-end 2024
 - Lower grade stockpiles to top up the mill as required (4.9 Mt at 1.43 g/t Au as of September 30, 2021)

Work to optimize production profile in 2023 and 2024 has already commenced

^{1) 2024} excludes gold equivalent production from Media Luna

MEDIA LUNA ON TRACK FOR PRODUCTION IN EARLY 2024 De-risking and advancing Media Luna as per plan^{1,2}



Media Luna has the potential to be a multi-decade underground mine^{1,2}

- 2018 PEA outlined average annual AuEq sales of ~350 koz over ~10 years
- Annual Au sales of ~200 koz and Cu sales of ~50 Mlb

Permitting well underway

- CUS approved; MIA amendment approved (for southside development)
- Integrated MIA filed in July for review by regulatory agencies
- Required land occupation agreements signed with Ejido members and land owners





Media Luna to leverage existing infrastructure at ELG

- Advance rates in Guajes Tunnel materially improved in October
- Collaring of South Portal Upper and South Portal Lower completed and tunnel development underway

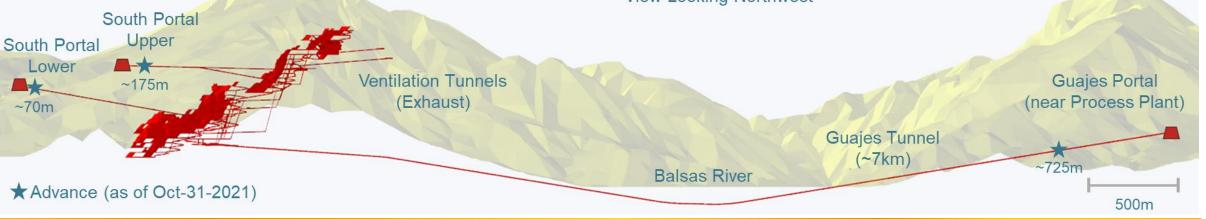
Feasibility study expected in Q1 2022

- 2021 infill drilling program to be incorporated into Feasibility Study
- Design to be based on conventional underground mining, not Muckahi
- Feasibility Study will form part of the updated Morelos Technical Report

2) Please refer to Safe Harbor Statement on slide 2

Please refer to Media Luna mineral resource estimate on slide 38 and Media Luna 2018 Preliminary Economic Assessment for which a summary can be found on slide 39. Media Luna PEA mine life estimate based on mineable resources contained in 2018 preliminary economic assessment and a design throughput rate of 8,500 tpd (mining rate in upcoming Media Luna feasibility study is anticipated to be 7,500 tpd as per press release dated October 6, 2021)

MEDIA LUNA PROGRESS UPDATE^{1,2} Tunnelling from both sides of Balsas expected to mitigate schedule risk¹ Media Luna Underground Mine and Portal Accesses View Looking Northwest



Guajes tunnel now advanced 725m (875m of total development including lateral development)

- August: 55m of advance (70m total development)
- September: 115m of advance (170m total development)
- October: 150m of advance (190m total development)
- November target: 180m of advance (230m total development)
- South Portal Lower and South Portal Upper tunnelling has commenced
 - Tunnelling simultaneously from north-to-south and south-to-north expected to mitigate schedule risk related to slower advance rates in Guajes Tunnel

¹⁾ Please refer to Safe Harbor Statement on slide 2

²⁾ Advance depicted in figure for illustrative purposes (relative positioning) as image is not to exact scale



- Several scope changes have been made to the design of Media Luna versus design outlined in 2018 PEA:
 - Access and material handling via the Guajes Tunnel and South Portal Complex
 - Water treatment plant for flotation circuits
 - Media Luna mining rate of 7,500 tpd
 - Processing rate of 11,000 tpd with initial feed from Media Luna, ELG Underground, and stockpiles
 - Larger mining fleet
- Feasibility mine plan to utilize measured and indicated resources only
 - EPO deposit will not be included as only at the Inferred resource category (1.01 million gold equivalent ounces)³

- Capital expenditures in upcoming Feasibility Study expected to be higher than in 2018 PEA due to:
 - Scope changes to design of project
 - Inflationary pressures, specifically around steel, cement, and other commodities
 - COVID-19 related costs
- Operating costs in Technical Report will reflect:
 - Current processing and site costs
 - Detailed mine design and planning
 - Up-to-date costing for key consumables and labour

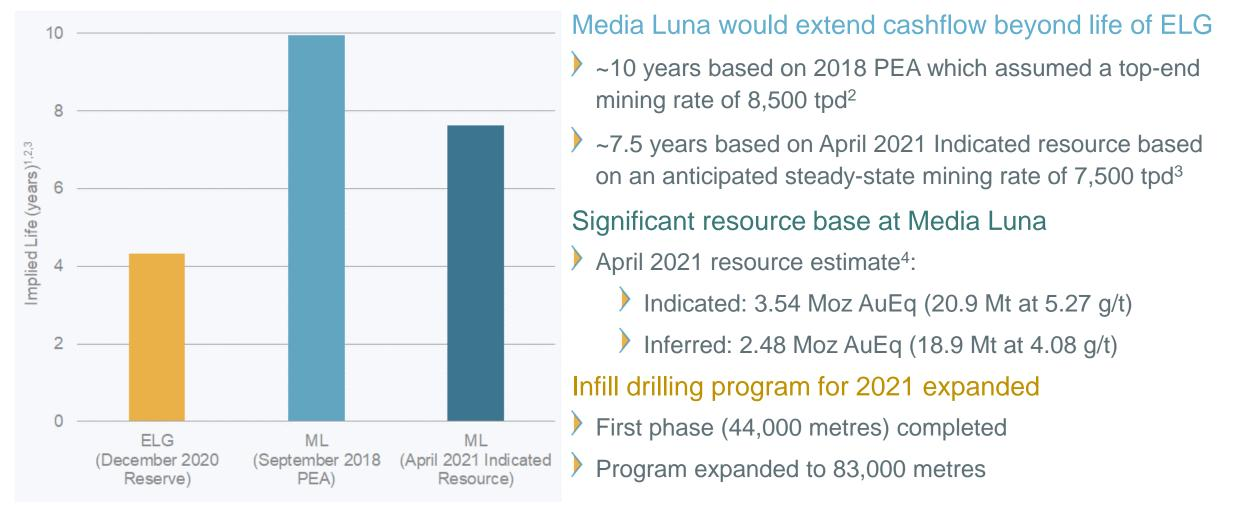
¹⁾ Please refer to Safe Harbor Statement on slide 2

For more detail regarding the Media Luna progress update, please refer to the press release dated October 6, 2021, which can be found on the Company's website (www.torexgold.com/news-and-media/news)

³⁾ For a breakdown of the gold equivalent resource for EPO, please refer to slide 38

MEDIA LUNA EXPECTED TO EXTEND CASH FLOW BEYOND ELG Significant resource base with only 1/3rd of the magnetic anomaly drilled





1) El Limón Guajes reserve life based on year-end 2020 mineral reserve tonnes (slide 35) divided by targeted plant throughput of 13,000 tpd and does not include extension of the El Limón via recently approved pushback

2) Media Luna PEA mine life estimate based on mineable resources contained in 2018 preliminary economic assessment and a design throughput rate of 8,500 tpd (refer to ML PEA summary on slide 39)

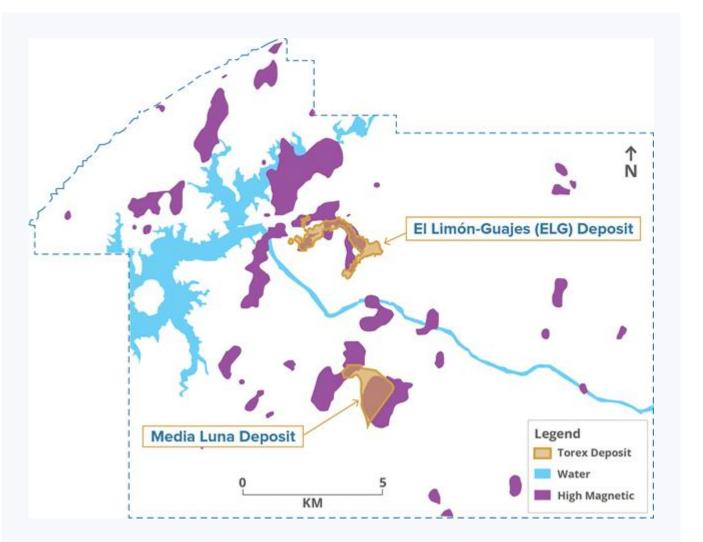
3) Media Lina potential mine life estimated based only on Indicated mineral resource tonnage as of April 30, 2021 (slide 38) divided by anticipated mining rate of 7,500 tpd (as outlined in the Company's press release dated October 6, 2021) prior to mining dilution and mining recovery factors

4) For breakdown of resources by metal and calculation of AuEq resources please refer to ML mineral resources on slide 38

5) Please refer to Safe Harbor Statement on slide 2

ONLY A PORTION OF LAND PACKAGE HAS BEEN DRILL TESTED 75% of the broader Morelos property remains largely unexplored¹

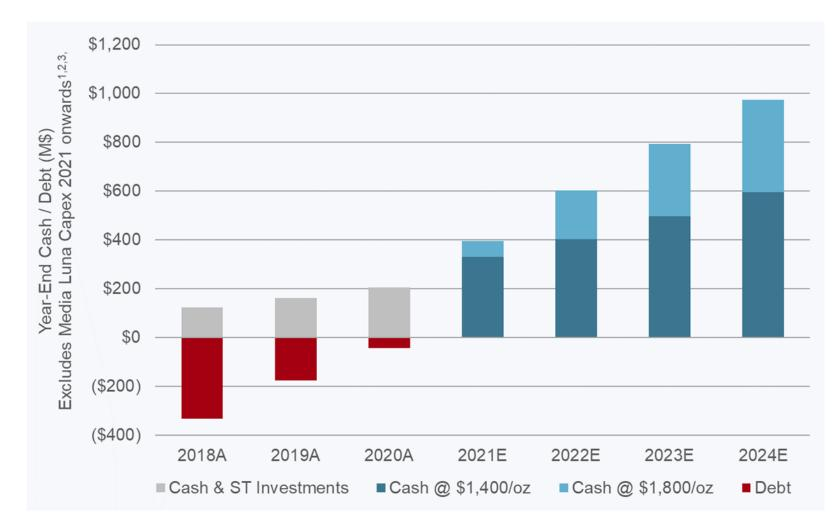




- Committed to investing \$2.5M on regional exploration in 2021
- Significant exploration potential remains across the broader Morelos property
- Multiple targets have been identified
- To date, magnetic anomalies have been a strong indicator of potential mineralization
- Exploration currently focused on expansion drilling at the ELG underground and infill drilling at Media Luna
- Regional targets are being prioritized for future drilling

ROBUST CASH FLOW FUNDS SUSTAINED OPERATIONS Strong financial position to advance Media Luna³





- Robust cash flow from ELG supportive of funding Media Luna and value accretive exploration
- Potential to utilize debt to be considered based on optimal capital structure entering the construction phase
- Over \$370 million of available liquidity as of Q3 2021
 - > \$222 million in cash on hand
 - \$150 million undrawn on credit facility

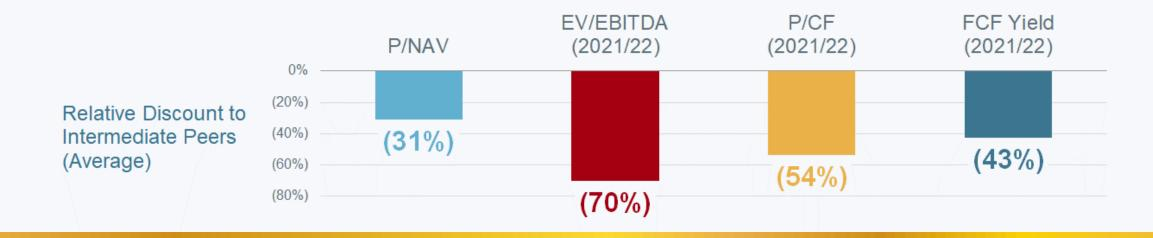
1) Year-end cash balance estimates from 2021 onwards exclude capital expenditures related to the development of Media Luna, is predicated on 2021 life-of-mine plan

) Year-end cash balance estimates from Q3 2021 onwards are based on scenarios assuming either a flat gold price of \$1,400/oz or a flat gold price of \$1,800/oz

3) Please refer to Safe Harbor Statement on slide 2

EXECUTING ON PLAN EXPECTED TO DELIVER RE-RATING Several key deliverables anticipated in the coming months





Optimize & Extend ELG

 Deliver consistent production and cash flow (ongoing)
 Updated mine plan (Q1 2022)
 Extend ELG Underground Reserves (Q1 2022) Advance & De-Risk Media Luna

- Construction/development (ongoing)
- Feasibility Study (Q1 2022)
- MIA Integral approval (Q1 2022)
- First production (Q1 2024)

Grow Reserves & Resources

- ELG Underground drill results (Q4 2021)
- Media Luna infill drill results (Q4 2021)
- Regional exploration (Q1 2022)

 Peer average multiples based on consensus estimates for Alamos Gold (AGI), Argonaut Gold (AR), B2 Gold (BTO), Centerra Gold (CG), Coeur Mining (CDE), Dundee Precious Metals (DPM), Eldorado Gold (ELD), Equinox Gold (EQX), lamgold (IMG), K92 Mining (KNT), Lundin Gold (LUG), New Gold (NGD), OceanaGold (OGC), Pretivm Resources (PVG), SSR Mining (SSRM), Victoria Gold (VGCX), and Yamana Gold (YRI); Estimates provided by S&P Capital IQ as of November 10, 2021

APPENDIX





SAFETY AND OPERATIONAL EXCELLENCE INTERTWINED Culture focused on safety evident by ongoing performance



LEADERSHIP: Getting the right people in the right roles at the right levels to drive business excellence



RULES: Clear set of simple & enforceable rules with limits of discretion well-established and understood

WE ARE FOCUSED ON ENHANCING OUR ESG DISCLOSURE Translating our actions associated with our values into real value¹



ENVIRONMENT

- Zero Discharge Site (no discharge into local watersheds)
- > 105 hectares of land reforested in 2020
- Climate change plan to address physical and transition risk initiated
- New solar plant at ELG approved and permitting underway
- Signatory to International Cyanide Management Code – work toward full compliance in progress



2)

SOCIAL

- > Exited 2020 with a LTIF of 0.15 per million hours worked
- > 99% of Workforce from Mexico 60% of workforce from Guerrero State
- > 11 Local Community Development Agreements (CODECOPs)
- Invested \$4M directly into community development projects in 2020²



GOVERNANCE

- Seasoned Executive Team with 50% female representation
- Board refresh has occurred with 6 of 8 Independent Directors new in the last two years; 44% female representation
- Active Board committee focused on Safety, Environment and Corporate Social Responsibility
- Share ownership requirements increased for Executive Team and Board of Directors




1) Please refer to Torex Gold's 2020 Responsible Gold Mining report (<u>www.torexgold.com</u>)

\$4M is in addition to the Mexican Fondo Minero (Mining Fund) tax & royalty payments to fund community infrastructure in mining communities of which \$16.9 million was paid in Q1 2020 in respect of 2019

2020 RESPONSIBLE GOLD MINING REPORT Key Highlights





- 99% operations employees from Mexico; \$64.3 million paid in salaries and benefits at site
- Industry leading safety performance
- Ratified two-year labour agreement with unionized employees (where annual agreements are the norm)
- 89% procurement spend in Mexico; \$42.4 million paid to companies in Guerrero State
- 11 unique Community Development Agreements (CODECOPs)
- \$4 million directly invested in local community development; \$20.9 million including contributions to Fondo Minero paid in 2020 related to fiscal 2019
- More than 105 hectares of land reforested and almost 66,000 native trees planted; Company target of 3:1 biodiversity offset
- Zero reportable environmental spills; zero water discharge site
- Globe & Mail 'Women Lead Here' honoree

INNOVATION: A KEY PART OF THE TOREX DNA Leveraging innovation to drive value and mitigate risk



ROPECON

- Innovative 1.3 km automated conveyor system which transports ore to our processing plant over a 400 m vertical drop
- Reduces number of haul trucks and safety risk from driving loaded trucks downhill
- Produces most of the energy it consumes, limiting our carbon footprint



FILTERED TAILINGS

- *Dry-stack" filtered tailings facility best-in-class in the industry
- Moisture content of tailings reduced to 17% and then contained and stored; reduces water consumption versus conventional tailings by 1,500,000 m³ annually
- Eliminates the risk of dam failure in a seismically active area



SART PLANT

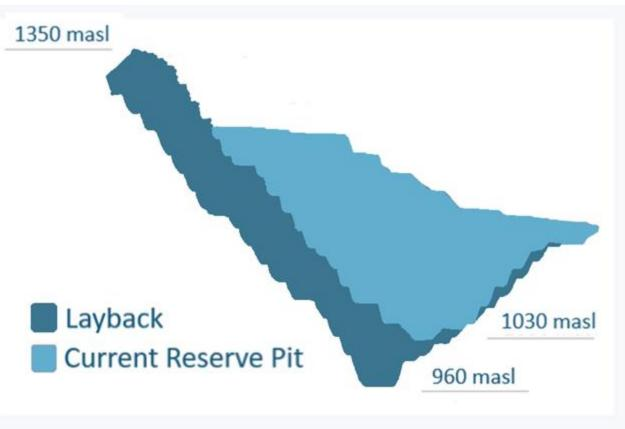
- Reduces consumption of our two most costly reagents (cyanide, metabisulfite) by 20-30%, or approximately \$10M/year
- Decreases the cyanide content of our tailings by 5x
- Produces a saleable by-product with revenues mostly offsetting operating costs (\$5.5M OPEX vs \$6.9M revenue)¹



EL LIMÓN EXPANSION EXTENDS OPEN PIT LIFE INTO MID-2024 Pushback to support a smooth transition between ELG and Media Luna¹



- Board approval of El Limón open pit expansion (pushback)
- Expect to support a smooth transition between ELG and Media Luna
- Fit for purpose investment decision
 - Adds ~150,000 ounces of gold during transition period
 - Extends open pit mine life to mid-2024 from late-2023
- Strip ratio expected to peak in 2022 with average LOM strip ratio of approximately 7:1 (strip ratio of 8:1 guided in 2021)



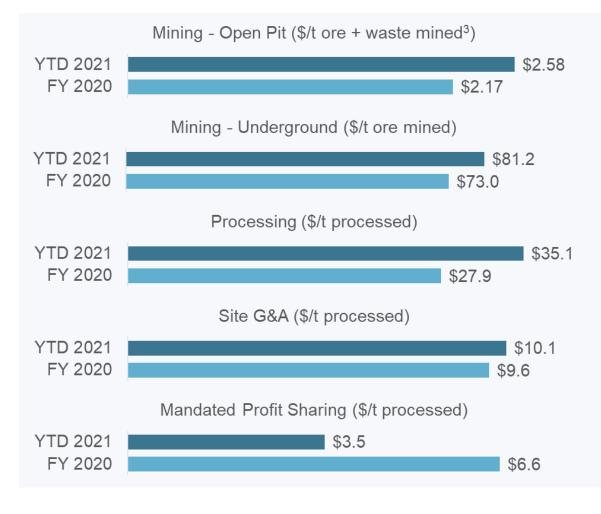
Notes to Cross Section Image:

- Cross section shown for illustrative purposes only
- 2) Cross section shown is not reflective of the overall size of the planned pushback relative to year-end 2020 reserve pit; volume of pushback varies throughout open pit.

COST PERFORMANCE^{1,2}



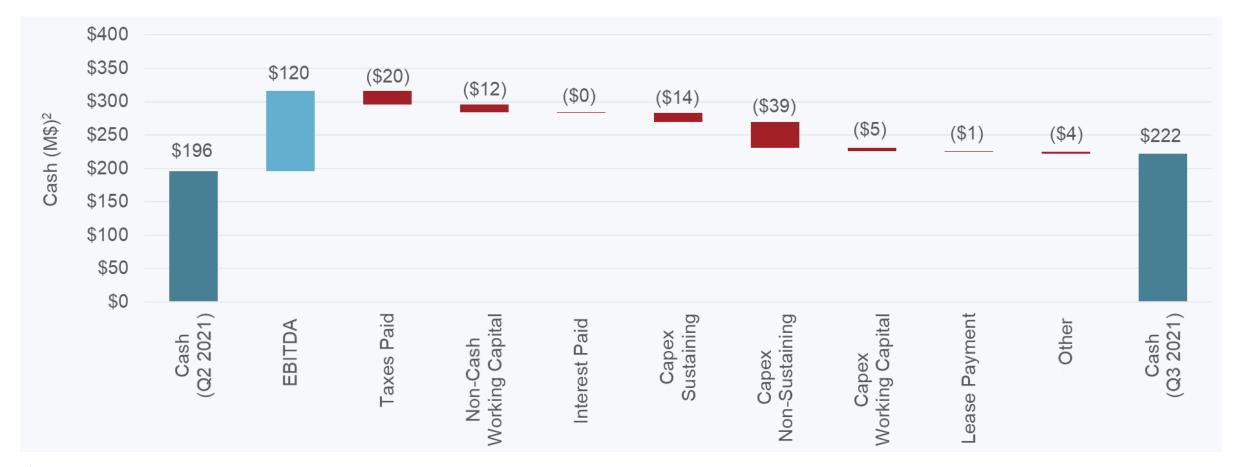
Cost control key to maintaining margins and offsetting inflationary pressures



- 1) All amounts in US dollars unless otherwise stated; 2021 costs reflect year-to-date through Q3
- 2) PTU Profit sharing based on 10% of taxable income subject to cap described above
- 3) Mining costs do not include the capitalization of waste and changes in inventory

- Open pit and underground mining unit costs higher than 2020 given maintenance costs and increased stockpile rehandling owing to RopeCon repairs
- Processing costs impacted by higher cyanide and reagent consumption given elevated levels of sulphide mineralization in the open pits at depth
 - Expected to remain elevated over life of open pits
- G&A costs relatively in line with last year
- Lower mandated profit sharing (PTU)² reflects impact of legislation passed earlier in the year
 - PTU now capped at the greater of 3 months of salary or trailing 3-year average payment per employee
- Actively pursuing cost containment opportunities across entire business to offset higher reagent costs and inflationary pressures

STRONG CASH FLOW GENERATION¹ Balance sheet continues to strengthen with \$222M in cash at end of Q3 2021



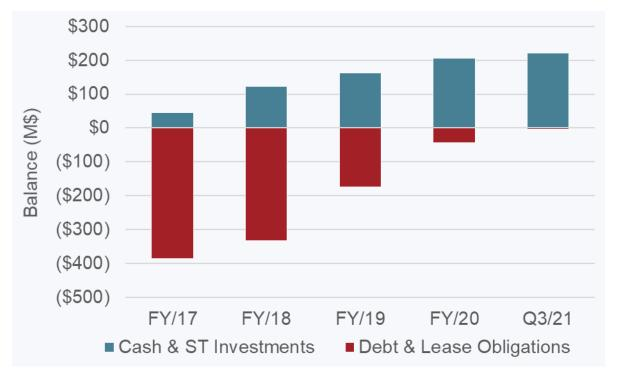
Generated \$88M in operating cash flow (\$100M prior to changes in non-cash working capital) and more than \$29M in free cash flow during the third quarter

- 1) All amounts in US dollars unless otherwise stated
- 2) Sustaining Capex and Non-Sustaining Capex exclude a total of \$0.8M in lease payments as leases are considered financing obligations
- 3) For more information on operational and financial results, including information on non-IFRS measures (such as realized gold price, total cash costs, all-in sustaining costs, all-in sustaining costs margin, adjusted earnings, EBITDA, adjusted EBITDA, free cash flow, and net cash/debt), please refer to Torex Gold's latest MD&A filed on SEDAR (www.sedar.com) or on the Company's website (www.torexgold.com)

RESOURCES INC

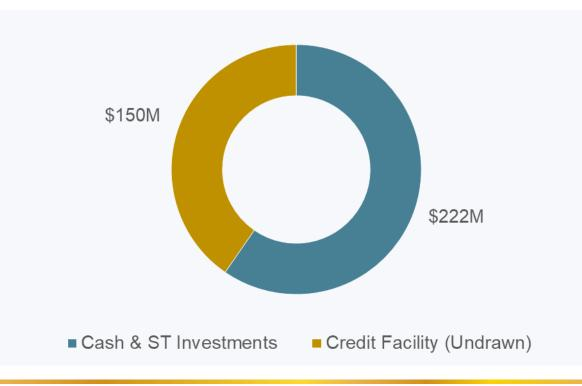
BALANCE SHEET & LIQUIDITY¹ Financial health of business continues to strengthen





Net cash of \$218M at quarter-end²

Available liquidity of more than \$370M at end of Q3



Exited Q3 2021 with \$222M of cash

Debt free with less than \$4M of lease obligations

\$150M revolving debt facility fully undrawn
 Amended revolving facility provides for a lower cost of debt and greater financial flexibility

2) For more information on operational and financial results, including information on non-IFRS measures (such as realized gold price, total cash costs, all-in sustaining costs, all-in sustaining costs, all-in sustaining costs margin, adjusted earnings, EBITDA, adjusted EBITDA, free cash flow, and net cash/debt), please refer to Torex Gold's latest MD&A filed on SEDAR (www.sedar.com) or on the Company's website (www.torexgold.com)

¹⁾ All amounts in US dollars unless otherwise stated

CASH FLOW SEASONALITY Cash flow tends to be weakest in H1 given timing of payments



- In g of payments related to royalties, profit sharing (PTU), and taxes are subject to movements in the Mexican peso relative to the US dollar
- Cash flow from operations prior to changes in non-cash working capital impacted by:
 - Payment of mining royalty
 - Payment of corporate income tax
 - Cash flow from operations after changes in noncash working capital impacted by:
 - Payment of 0.5% and 2.5% royalties
 - Payment of profit sharing

MONORAIL-BASED MINING SYSTEM Media Luna Feasibility Study to be advanced under a conventional mine design

- Mitigates risk to the business given Media Luna will be primary source of feed post mid-2024
- Insufficient available upside at Media Luna as it relates to financial or schedule considerations
- Additional process and equipment engineering is required to achieve desired advance rates, cycle times and associated cost efficiencies
- No alternative readily available once the decision is taken to drive two steep ramps at Media Luna
- Other risks such as permitting/regulatory compliance
- Maintain optionality of monorail-based technology
- Torex owns the IP, while Muckahi Mining Inc. has a license to use it. All developments in the technology must be shared by the parties.



KEY OPERATIONAL METRICS – EL LIMÓN GUAJES (ELG)^{1,2}



	Q4	Q1	Q2	Q3	Q4	Q1	Q2	Q3
	2019	2020	2020	2020	2020	2021	2021	2021
Mining - Open Pit								
Ore mined (kt)	1,475	1,736	666	1,407	1,689	1,359	1,131	1,406
Waste mined (kt)	10,795	11,726	4,435	10,097	10,399	9,882	8,593	7,476
Strip ratio (waste:ore)	7.3	6.8	6.7	7.2	6.2	7.3	7.6	5.3
Gold grade (g/t)	2.75	2.23	2.77	2.86	2.87	3.05	3.01	2.43
Mining - Underground								
Ore mined (kt)	98	101	31	114	120	123	130	113
Gold grade (g/t)	7.65	7.50	9.49	6.76	7.02	7.56	7.02	6.68
Mining - Total								
Ore mined (kt)	1,573	1,837	697	1,521	1,809	1,482	1,261	1,519
Gold grade (g/t)	3.06	2.52	3.07	3.15	3.14	3.42	3.42	2.75
Processing								
Ore processed (kt)	1,116	1,134	688	1,184	1,156	1,111	1,091	1,150
Ore processed (tpd)	12,130	12,464	7,560	12,870	12,565	12,344	11,989	12,500
Gold grade (g/t)	3.87	3.35	3.18	3.83	4.01	3.97	3.84	3.48
Gold recovery (%)	89	89	89	89	89	89	88	89
Gold produced (oz)	125,151	108,537	59,508	131,790	130,649	129,509	118,054	111,229
Gold sold (oz)	126,910	108,064	63,147	133,036	133,063	129,019	111,424	118,989

1) Q2 2020 results were impacted by a mandated suspension of operations by the Government of Mexico to mitigate the spread of COVID-19 in the country

2) For more information on operational and financial results, please refer to Torex Gold's latest MD&A filed on SEDAR (<u>www.sedar.com</u>) or on the Company's website (<u>www.torexgold.com</u>)

KEY FINANCIAL METRICS – CONSOLIDATED^{1,2,3}



	Q4	Q1	Q2	Q3	Q4	Q1	Q2	Q 3
	2019	2020	2020	2020	2020	2021	2021	2021
Key Metrics								
Gold sold (oz)	126,910	108,064	63,147	133,036	133,063	129,019	111,424	118,989
Realized gold price (\$/oz)	\$1,481	\$1,571	\$1,712	\$1,884	\$1,847	\$1,778	\$1,816	\$1,786
Cost of sales (\$/oz)	\$1,174	\$1,333	\$1,447	\$1,154	\$1,075	\$1,022	\$1,074	\$1,198
Total cash cost (\$/oz)	\$617	\$794	\$740	\$633	\$579	\$580	\$637	\$727
All-in sustaining cost (\$/oz)	\$767	\$975	\$1,015	\$877	\$886	\$854	\$897	\$900
Financial Results								
Revenue (M\$)	\$190.0	\$172.0	\$109.1	\$256.5	\$251.6	\$231.2	\$205.9	\$216.7
EBITDA (M\$)	\$102.2	\$39.4	\$44.8	\$162.9	\$165.9	\$152.7	\$126.9	\$119.7
Adjusted EBITDA (M\$)	\$105.1	\$67.4	\$49.3	\$156.2	\$158.5	\$144.9	\$122.1	\$119.3
Net earnings (M\$)	\$35.1	(\$47.0)	\$3.8	\$60.3	\$91.9	\$55.0	\$60.7	\$36.5
Adjusted net earnings (M\$)	\$34.0	\$19.9	\$3.6	\$51.3	\$60.9	\$57.2	\$47.4	\$42.9
Cash flow from operations (M\$)	\$97.9	\$29.5	\$2.2	\$173.3	\$137.1	\$65.2	\$82.4	\$87.8
Free cash flow (M\$)	\$71.6	\$2.1	(\$28.5)	\$124.2	\$70.3	\$9.3	\$21.9	\$29.4
Balance Sheet								
Cash and short-term investments (M\$)	\$161.8	\$135.7	\$176.9	\$236.0	\$206.2	\$172.0	\$196.0	\$221.6
Debt & Lease Obligations (M\$)	\$174.9	\$155.2	\$225.2	\$155.0	\$43.4	\$4.7	\$4.5	\$3.8
Net (debt) cash (M\$)	(\$21.7)	(\$26.3)	(\$53.5)	\$77.1	\$161.6	\$167.3	\$191.5	\$217.8
Net (debt) cash to EBITDA - Trailing 12 months	(0.1x)	(0.1x)	(0.2x)	0.2x	0.4x	0.3x	0.3x	0.4x

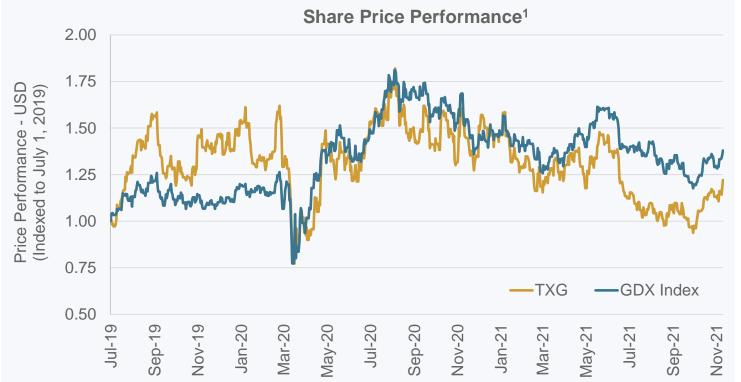
1) Q2 2020 results were impacted by a mandated suspension of operations by the Government of Mexico to mitigate the spread of COVID-19 in the country

2) All amounts in US dollars unless otherwise stated

3) For more information on operational and financial results, including information on non-IFRS measures (such as realized gold price, total cash costs, all-in sustaining costs, all-in sustaining costs margin, adjusted earnings, EBITDA, adjusted EBITDA, free cash flow, and net cash/debt), please refer to Torex Gold's latest MD&A filed on SEDAR (www.sedar.com) or on the Company's website (www.torexgold.com)

CORPORATE INFORMATION AND TOP SHAREHOLDERS Broadly owned by skilled institutional investors





1) All amounts USD unless otherwise note	ed
--	----

- 2) Shareholder data as of November 5, 2021
- 3) Market price data as of November 10, 2021
- 4) Shares outstanding as of November 2, 2021
- 5) Cash/Cash Equivalents, Short-term Investments and Total Debt as of September 30, 2021
- 6) Excludes \$3.8M of lease obligations

Top 10 Shareholders ²		
Institution	Shares	Shares
	(M)	(%)
Blackrock	11.9	13.9%
VanEck - ETFs	8.4	9.8%
RBC Asset Management	4.2	4.9%
Sprott Asset Management	2.6	3.0%
Vanguard	2.3	2.7%
Dimensional	2.3	2.6%
Franklin	2.2	2.6%
CI Investments	1.5	1.7%
Invesco	1.3	1.5%
Fidelity	1.1	1.3%

Corporate Data ^{1,3,4,5}	
Share Price (C\$/sh)	\$15.58
Share Price (\$/sh)	\$12.53
Shares Outstanding (M)	85.7
Market Value (M\$)	\$1,074
Cash & ST Investments (M\$)	\$221.6
Total Debt (M\$) ⁶	\$0.0

BOARD OF DIRECTORS



Ongoing Board refresh to maintain strong strategic and governance experience

RICK HOWES PEng Chair of the Board

40 years global technical, operational and management mining expertise; awarded Outstanding Innovator of 2016 by Mining Technology Hall of Fame.

FRANK DAVIS JD, MBA, ICD.D

35+ years experience as a lawyer, in Canadian securities and mining law, and as a director. Other principal areas of practice included capital markets, M&A, and corporate governance. He was recognized as a leader in his field by such authorities as The Best Lawyers in Canada.

TONY GIARDINI CPA, CBV Audit Committee Chair

30+ years of experience in finance and mining, including C-suite experience at major mining companies.

JENNIFER HOOPER MSc (Environment) Safety & CSR Committee Chair

30+ years experience in safety, health, environment and sustainability roles in the mining industry, not-for-profit sector and government.

JAY KELLERMAN LLB Governance & Nominating Committee Chair

30+ years experience in corporate finance and securities law, significantly in the mining sector. Recognized as a leader in his field by numerous authorities including *The Canadian Legal Lexpert Directory*.

ROSIE MOORE MSc (Geology)

Exploration geologist whose 35+ year career includes experience in exploration, corporate management, investment & capital management and C-suite and director roles.

ROY SLACK PEng Technical Committee Chair

Almost 40 years experience in mine design and construction; awarded Engineer's Medal for Entrepreneurship by the Professional Engineers of Ontario and in 2009 he was awarded the Metal Mining Society Award by the Canadian Institute of Mining, Metallurgy and Petroleum.

ELIZABETH WADEMAN CFA ICD.D Compensation Committee Chair ~25 years experience in investment banking and capital markets.

JODY KUZENKO LLB

Joined Torex in 2018 as COO; assumed CEO position in June 2020. 20+ years of legal, operational and leadership experience, mainly at Inco/Vale.

MANAGEMENT TEAM

Proven experience navigating technical, commercial and social complexity



JODY KUZENKO LLB President and Chief Executive Officer

Joined Torex in 2018 as COO; assumed CEO position in June 2020. 20+ years of legal, operational and leadership experience, mainly at Inco/Vale.

ANDREW SNOWDEN CPA, CA Chief Financial Officer

An accomplished finance executive with more than 20 years of international corporate experience. Previously Senior Vice President and CFO at Sherritt International Corporation.

MARY BATOFF LLB General Counsel and Corporate Secretary

25 years of experience with publicly traded companies in the mining and exploration sectors.

ANGIE ROBSON MBA V.P. Corporate Affairs and Social Responsibility

20+ years experience in government relations, corporate communications and sustainability, mainly at Inco/Vale.

FAYSAL RODRIGUEZ V.P. Mexico

20+ years of mining experience in corporate & operational roles throughout the Americas.

DAN ROLLINS CFA V.P. Corporate Development and Investor Relations

~20 years of mining and metals related industry experience, including more than 10 years of experience as a sell-side equity analyst.

DAVE STEFANUTO P.Eng. S.V.P. Technical Services & Capital Projects 25+ years of experience working in both surface and underground mining operations.

ANNE STEPHEN V.P. Human Resources and Organization Effectiveness 35+ years of experience as an HR executive and management consultant. Leads the 'People Systems' development, coordinating closely with operations.

MINERAL RESERVES¹ – EL LIMÓN GUAJES (ELG)



As of December 31, 2020	Tonnes (Mt)	Au (g/t)	Ag (g/t)	Au (koz)	Ag (koz)
Open Pit - El Limón (including El Limón Sur)		(grt)	(9/1)	(KO2)	(KUZ)
Proven	2.48	3.59	4.3	286	344
Probable	5.84	2.90	4.2	545	787
Proven & Probable	8.32	3.11	4.2	831	1,130
Open Pit - Guajes					.,
Proven	1.88	3.87	3.4	234	205
Probable	2.28	2.86	2.6	209	<u>191</u>
Proven & Probable	4.16	3.31	3.0	443	396
Mined Stockpiles					
Proven	4.10	1.38	3.3	182	433
Open Pit - El Limón Guajes Low Grade					
Proven	0.50	0.88	1.9	14	31
Probable	<u>1.40</u>	0.88	<u>2.1</u>	<u>40</u> 54	<u>93</u>
Proven & Probable	1.91	0.88	2.0	54	124
Underground - Sub-Sill					
Proven	0.20	7.16	11.3	45	71
Probable	<u>0.78</u>	<u>6.80</u>	<u>6.0</u>	<u>170</u>	<u>151</u>
Proven & Probable	0.97	6.87	7.1	215	222
Underground - ELD					
Proven	-	-	-	-	-
Probable	<u>1.06</u>	<u>5.80</u>	<u>5.6</u>	<u>198</u>	<u>189</u>
Proven & Probable	1.06	5.80	5.6	198	189
Total - El Limón Guajes Complex					
Proven	9.16	2.59	3.7	761	1,084
Probable	<u>11.36</u>	<u>3.18</u>	<u>3.9</u>	<u>1,162</u>	<u>1,410</u>
Proven & Probable	20.51	2.92	3.8	1,923	2,496

MINERAL RESOURCES¹ – EI LIMÓN GUAJES (ELG)



As of December 31, 2020	Tonnes (Mt)	Au (g/t)	Ag (g/t)	Au (koz)	Ag (koz)
Open Pit - El Limón (including El Limón Sur)	(1117)	(9,1)	(9/1)	(102)	(102)
Measured	2.79	3.64	5.2	330	460
Indicated	<u>9.03</u>	2.66	<u>5.7</u>	770	1,650
Measured & Indicated	11.82	2.89	5.6	1,100	2,120
Inferred	1.68	1.73	7.4	90	400
Open Pit - Guajes					
Measured	2.32	3.62	3.3	270	250
Indicated	<u>4.15</u>	2.55	2.4	<u>340</u>	<u>330</u>
Measured & Indicated	6.47	2.93	2.8	610	570
Inferred	0.26	1.88	2.2	20	20
Underground - Sub-Sill					
Measured	0.56	8.83	11.0	160	200
Indicated	1.40	7.40	<u>6.7</u>	<u>330</u>	<u>300</u>
Measured & Indicated	1.96	7.81	7.9	490	500
Inferred	1.40	6.45	6.6	290	300
Underground - ELD					
Measured	-	-	-	-	-
Indicated	<u>1.30</u>	6.57	6.5	270	<u>270</u>
Measured & Indicated	1.30	6.57	6.5	270	270
Inferred	1.48	4.90	8.3	230	400
Total - El Limón Guajes Complex					
Measured	5.66	4.14	5.0	750	910
Indicated	<u>15.88</u>	<u>3.37</u>	<u>5.0</u>	<u>1,720</u>	2,550
Measured & Indicated	21.55	3.57	5.0	2,480	3,460
Inferred	4.81	4.08	7.2	630	1,110

NOTES TO MINERAL RESERVES & RESOURCES (ELG)



Notes - El Limón Guajes Complex Reserve Statement

- 1. Mineral reserves are founded on Guajes, El Limón and El Limón Sur measured and indicated mineral resources with an effective date of December 31, 2020.
- 2. Mineral reserves are based on open pit mining within designed pits and underground cut and fill mining where appropriate and include estimates of dilution and mining losses.
- 3. El Limón and Guajes Open Pit mineral reserves are reported above a diluted cutoff grade of 1.0 g/t Au within the designed pits assuming estimates for dilution and ore losses. El Limón Guajes Low Grade mineral reserves are reported above a diluted cut-off grade of 0.8 g/t Au.
- 4. El Limón Underground mineral reserves are reported above a diluted incremental cut-off grade of 0.9 g/t Au and a diluted ore cut-off grade of 3.1 g/t Au within designed mine shapes assuming mechanized cut and fill mining method and estimates for dilution and mining losses.
- 5. Cut-off grades, designed pits and mining shapes are considered appropriate for a metal price of \$1,400/oz Au and metal recoveries of 89% Au and 28% Ag.
- 6. Mineral reserves were developed in accordance with CIM guidelines.
- 7. Rounding may result in apparent summation differences between tonnes, grade, and contained metal content.
- 8. The qualified person for the mineral reserve estimate is Clifford Lafleur P.Eng the Director of Mineral Resources and Mine Engineering for the Corporation.

Notes - El Limón Guajes Complex Resource Statement

- 1. The effective date of the estimate is December 31, 2020.
- 2. The estimate was prepared by Dr. Lars Weiershäuser, P.Geo., an employee of the Company, who is a "Qualified Person" under NI 43-101.
- 3. Mineral resources are reported inclusive mineral reserves; mineral resources that are not mineral reserves do not have demonstrated economic viability.
- 4. Mineral resources amenable for open pit extraction:
 - a. Resources have been reported below a topography with mining progress as of December 31, 2020. Stockpiled material is not considered in the mineral resource tabulation.
 - b. Resources are reported at a cut-off grade of 0.8 g/t gold and are constraint within a conceptual open pit shell.
 - c. Assumed pit slopes range from 3 to 49 degrees.
 - d. The assumed open pit mining costs are US\$2.18/tonne, processing costs US\$25.00/tonne, general and administrative costs of US\$8.19/tonne processed.
- 5. Mineral resources amenable for underground extraction:
 - a. Resources are reported above a 2.5 g/t Au cut-off grade.
 - b. Resources have been reported considering mining progress as of December 1, 2020.
 - c. Mineral resources for ELD have been reported below the reserve pit of the El Limón deposit.
- 6. El Limon open pit mineral resources have been reduced between the final reserve pit and the resource pit to account for mineral resources reported under ELD including a conceptual crown pillar.
- 7. Mineral resources are reported using a long-term metal prices of US\$1,550/oz Au and US\$20/oz Ag.
- 8. Metallurgical recoveries are assumed to be 89% for Au and 28% for Ag.
- 9. Mineral resources are classified in accordance with the CIM Standards.
- 10. Rounding as required by reporting guidelines may result in apparent summation differences between tonnes, grade, and metal content.

MINERAL RESOURCES – MEDIA LUNA



As of April 30, 2021	Tonnes	Au	Ag	Cu	Au	Ag	Cu	AuEq	AuEq
	(Mt)	(g/t)	(g/t)	(%)	(Moz)	(Moz)	(MIb)	(g/t)	(Moz)
Resources - Media Luna									
Media Luna									
Indicated	20.9	3.21	31.7	1.07	2.15	21.3	492	5.27	3.54
Inferred	10.8	2.55	23.6	0.87	0.89	8.2	207	4.20	1.46
EPO									
Inferred	8.0	1.52	34.6	1.27	0.39	8.9	225	3.93	1.01
Total Media Luna									
Indicated	20.9	3.21	31.7	1.07	2.15	21.3	492	5.27	3.54
Inferred	18.9	2.11	28.2	1.04	1.28	17.1	431	4.08	2.48

Notes - Media Luna Resource Statement

- 1. The effective date of the estimate is April 30, 2021.
- Mineral Resources are reported above a 2.0 g/t gold equivalent (AuEq) cut-off grade; AuEq = Au (g/t) + Cu % * (77.16/49.83) + Ag (g/t) * (0.64/49.83).
- 3. The assumed mining method is from underground.
- 4. Mineral Resources are reported using a long-term gold price of US\$1,550/oz, silver price of US\$20/oz, and copper price of US\$3.50/lb.
- 5. Costs per tonne of mineralized material (including mining, milling, and general and administrative) used is US\$75/t.
- 6. Metallurgical recoveries average 85% for gold, 75% for silver, and 89% for copper.
- 7. Mineral Resources that are not Mineral Reserves do not have demonstrated economic viability.
- 8. Mineral Resources are classified in accordance with applicable Canadian Institute of Mining, Metallurgy and Petroleum Standards.
- 9. Rounding as required by reporting guidelines may result in apparent summation differences between tonnes, grade, and contained metal content.

- 10. Mineral Resources are reported as undiluted; grades are contained grades.
- 11. The estimate was prepared by Dr. Lars Weiershäuser, P.Geo., a former employee of and currently a consultant to the Company, who is a "Qualified Person" under NI 43-101.

MEDIA LUNA – 2018 PRELIMINARY ECONOMIC ASSESSMENT^{1,2}



ML Conventional PEA	Unit	Total	2018	2019	2020	2021	2022	2023	2024	2025	2026	2027	2028	2029	2030	2031	2032	2033
Financial Outcomes																		
Au Eq (kozs)	Koz eq	3,911	-	-	-	-	38	274	399	437	404	427	352	358	372	344	320	186
Total Au ounces sold (commercial phase)	Koz	2,099	-	-	-	-	-	61	195	242	247	264	192	199	203	200	180	114
Cash Flow Generated																		
Revenue	M\$	4,516	-	-	-	-	-	197	478	524	484	513	423	429	447	413	384	223
Operating Cost	M\$	2,243	-	-	-	-	-	96	213	221	220	230	235	225	228	219	217	139
Operating Cash Flow	M\$	2,273	-	-	-	-	-	101	265	304	265	283	188	204	218	193	167	85
Capital																		
Project Capital	M\$	496	-	-	64	121	257	55	-	-	-	-	-	-	-	-	-	-
Pre-Commercial Costs Capitalized (Cost-revenue)	M\$	(85)	-	-	-	-	(18)	(67)	-	-	-	-	-	-	-	-	-	-
Sustaining Capital	M\$	109	-	-	-	-	-	13	17	20	12	17	10	10	7	3	-	-
Total Cash Cost & AISC																		
Total Cash Cost (commercial phase)	M\$	2,243	-	-	-	-	-	96	213	221	220	230	235	225	228	219	217	139
Cash cost per Au Eq	\$/oz eq	596	-	-	-	-	-	586	534	505	544	539	668	629	613	638	678	745
Total AISC	M\$	2,331	-	-	-	-	-	109	230	241	232	247	246	235	236	222	217	117
AISC per Au Eq	\$/oz eq	619	-	-	-	-	-	663.24	578	552	574	578	697	656	633	646	678	627
Operating Statistics																		
Total Ore Mined	Mt	30.9	-	-	-	-	0.25	1.94	2.79	2.81	2.81	3.11	3.08	3.10	3.13	3.08	3.07	1.77
Au grade	g/t	2.58	-	-	-	-	1.17	1.96	2.60	3.21	3.26	3.15	2.32	2.38	2.42	2.42	2.18	2.39
Ag grade	v/t	27.59	-	-	-	-	52.65	39.73	35.82	39.06	28.84	22.24	23.64	24.76	26.94	20.92	22.15	21.09
Cu grade	%	1.03%	-	-	-	-	2.27%	1.62%	1.31%	1.22%	1.00%	0.97%	0.95%	0.93%	0.97%	0.85%	0.82%	0.73%
Au Recovery	%	85.10%	-	-	-	-	-	-	-	-	-	-	-	-	-	-	-	-
Ag Recovery	%	75.00%	-	-	-	-	-	-	-	-	-	-	-	-	-	-	-	-
Cu Recovery	%	88.80%	-	-	-	-	-	-	-	-	-	-	-	-	-	-	-	-
Au Sold	Koz	2,148	-	-	-	-	8	102	195	242	247	264	192	199	203	200	180	114
Ag Sold	Koz	18,657	-	-	-	-	287	1,684	2,186	2,395	1,772	1,512	1,591	1,680	1,841	1,406	1,487	817
Cu Sold	Klbs	599,448	-	-	-	-	10,605	59,143	68,894	64,243	52,751	56,809	55,013	54,031	57,050	49,391	47,340	24,177
Au Eq (kozs)	Koz eq	3,911	-	-	-	-	38	274	399	437	404	427	352	358	372	344	320	186

1) Metal Prices used \$1,200/oz Au, \$17.00/oz Ag, \$3.00/lb Cu, USD:MXN 1:18

2) A preliminary economic assessment should not be considered a prefeasibility study or feasibility study, as the economics and technical viability of the Media Luna Project have not been demonstrated at this time. The Media Luna PEA is preliminary in nature and includes inferred mineral resources that are considered too speculative geologically to have the economic considerations applied to them that would enable them to be categorized as mineral reserves. It cannot be assumed that all or any part of the inferred resources will ever be upgraded to a higher category. Furthermore, there is no certainty that the conclusions or results as reported in the Media Luna PEA will be realized. Mineral resources that are not mineral reserves do not do not have demonstrated economic viability.

TSX | **TXG**





www.torexgold.com

Dan Rollins, CFA Vice President, Corporate Development and Investor Relations Email: <u>dan.rollins@torexgold.com</u> | Direct: 1-647-260-1503